

Corporate social responsibility and sustainability reporting: the approach of the Hera Group

Madrid, 13 November 2015



The Hera Group

Key figures

- 4.5 billion Euro in revenues
- 8,500 employees, of which 97% with an openended contract
- 57% of the share capital of Hera is held by 237 municipalities
- 1.3 million gas customers
- 0.8 million electrical energy customers
- 1.5 million integrated water cycle customers
- 3.3 million citizens supplied with urban hygiene

Primary business and market positioning

- Integrated water cycle: 2nd position in Italy
- Environment and environmental services: leader in Italy
- Gas: 3rd position in Italy in terms of distribution
- Electrical energy: 5th position in Italy in sales



Summary overview



The contribution of Hera to territorial development

Focus on customers and employees: responsibility and innovation

Certain initiatives for the territory and the communities

Transparency and accountability



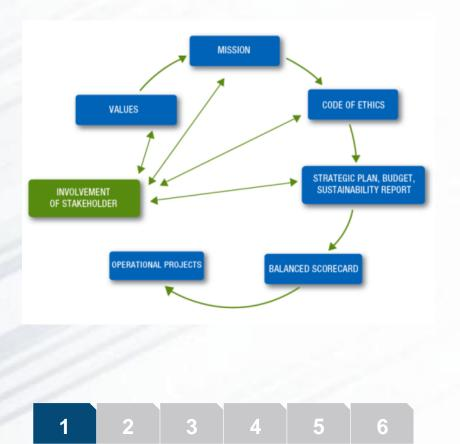
Conclusions





CHAPTER 2 A summary overview

Corporate social responsibility: a virtuous cycle



The mission was defined with the involvement of the employees.

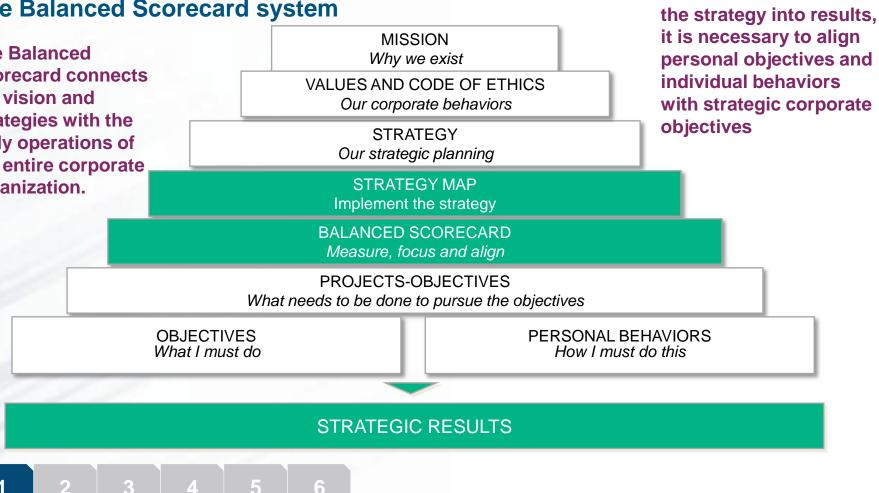
The Code of Ethics is verified and updated on a threeyear basis (last update in 2013).

The Sustainability Report was integrated with the other managerial tools of the Group. The Business Plan includes the sustainability between the strategic priorities that are common to all business areas.

By means of the Balanced Scorecard system, the strategy is subdivided into objectives assigned to management, even in terms of social and environmental sustainability.

The Balanced Scorecard system

The Balanced Scorecard connects the vision and strategies with the daily operations of the entire corporate organization.



In order to transform

Distinctive elements for Sustainability Report 2014



New Sustainability Report for our stakeholders ...

- More user friendly: all in 91 pages... and for those who want to go into more depth: bs.gruppohera.it
- Complete: maximum level of application of the GRI G4 guidelines
- Focus on facts, assumed and maintained commitments, our objectives:
 - 94% objectives reached in 2014 (45)
 - 43 new objectives
 - 56 case studies

SR 2014: summary overview

... with results that are still highly positive

- the added value and the wealth distributed across the territory have grown further while the impact on families was less.
- The environmental profile of the Group was subject to additional improvements, particularly waste management (excellence at the European level), water services (purification first of all) and energy efficiency (a new challenge).
- The corporate social responsibility system was further enrichened with innovative initiatives targeting customers, workers and generally local communities.



A year of sustainability



ISO 50001

Hera S.p.a. obtained this certification for its energy management system. A three-year plan was defined to improve energy use.



OHSAS 18001

AcegasApsAmga obtained this certification for health and safety. The proportion of Group employees covered by this certification rose to 90%.



31% of overall investments. The seawater protection plan in Rimini and the upgrade of Trieste treatment system continued as planned.



New separate waste collection system in Bologna and Trieste The first 37 underground

waste separation and recycling units were built in the historic center of Bologna.

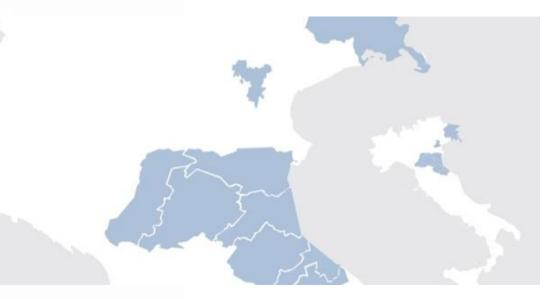


First Italian Green Bond

In 2014 Hera issued a 500 million euro bond to finance or refinance green projects, the environmental benefits of which are outlined in this report.



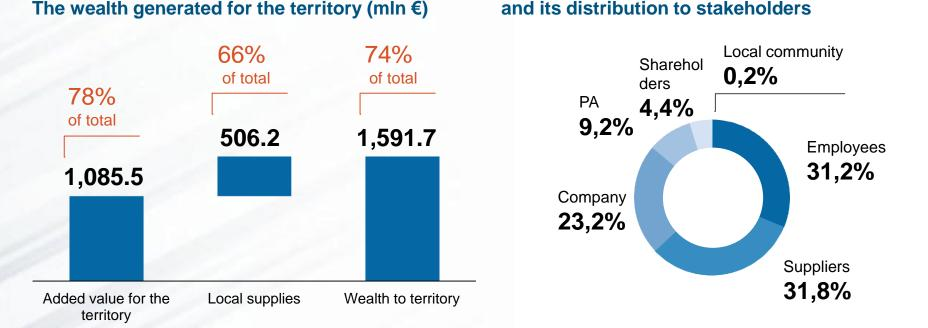




CHAPTER 2

The contribution of Hera to territorial development

The wealth generated for the territory was equal to 1.6 billion Euro in 2014



The Hera Group confirmed itself as the primary player in the development of the local economy with **74%** of generated wealth **allocated to the territory**.

1 2 3 4 5 6

An important and responsible wealth generated for the territory

66%

value of supplies from local suppliers



workers Employment generated by Hera in 2014.



disabled individuals hired By allocating approximately 43,6 million euro to social cooperatives, 611 disabled people were hired to work on behalf of Hera.

76.5%

value of the contracts awarded to best value rather than lowest price offers



SA8000

Efforts continued to raise awareness among suppliers regarding social certification. 8 audit conducted at the premises of suppliers and 4 at Hera worksites.

1-	
	\odot

Social responsibility

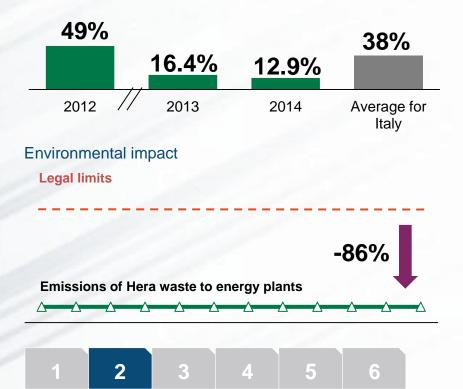
The initiatives launched in 2013 continue: social safeguard clause, a limit on the discount and the white list requirement.

1

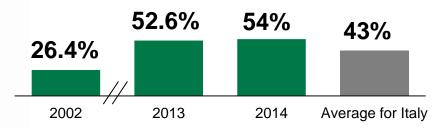
Waste management: environmental and economic sustainability

Environmental sustainability

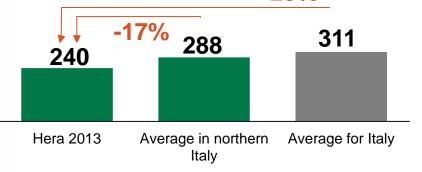
Urban waste in dump



Separate waste collection



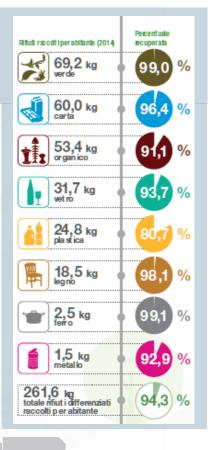
Economic sustainability: cost of waste management service(€/ton) -23%



Support for the green economy and benefits for citizens

-5

- In 2014, 94.3% of collected waste was effectively recovered.
- 73 companies of first destination of separate waste collection.
- The supply chain of the green economy includes 188 plants (managed by 167 companies), including 46 in the territory supplied by Hera:
 - Turnover: 10 billion €
 - Occupied: 17 thousand



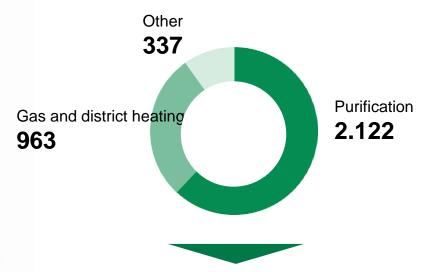
- Revenues from the sale of separately collected materials:
 - cover 27% of the management costs for the separate waste collection service.
 - reduce waste bills by 25
 Euro per farmily, equal to 10.5% of the average bill.

1

New challenges, energy efficiency

- ISO 50001 Certification for Hera Spa (extension to AAA in 2015)
- -3% energy consumption by 2017 vs 2013 (6.200 toe/year; savings of approx. 5 million €)
- 54 previously defined operations
 (3,400 toe/year; 1.6% of 2013 consumption)
- 1st operator of all utility companies for projects approved by GSE (50 in the period 2005-12)

Actions planned as part of the energy improvement plan of Hera Spa (annual savings in toe)



Focus on purification (24 operations) but also gas and district heating, fleets, etc..





CHAPTER 3

Focus on customers and employees: responsibility and innovation

Customers – Highlights

customers benefitted from the "fondo fughe acqua" In Emilia-Romagna Hera has developed a program to protect customers in the event of undetected leaks in water supply.



Charter of Responsibilities Adopted by Hera Comm, defines specific commitments concerning transparency, fairness and quality among its sales agents.



S0Stegno Hera A published handbook outlining the rate discounts and installment payment options available to customers.

Giorno Hera and Hera Start up 2 rates tailored to the needs of customers: the first allows you to receive a fixed bill throughout the year, the second is dedicated to young companies.

3



6

of customers chose electronic billing 100,000 customers have joined the campaign "Regala un albero alla tua città" and have chosen digital billing: 2,000 trees for their cities!



A clearer bill Designed with the involvement of customers, the new bill has been circulating since April; new elements include a chart showing consumption.

Employees – Highlights

employees Received the Group's Code of Ethics, approved by the BoD in January 2014.



OHSAS 18001 Certification

In January 2015 AcegasApsAmga obtained certification for workplace safety.



Hera Top employers This international certification has recognized Hera as a leading employer for the 6th year.

- 5 6 7 6 work hours missed The average per person number of work hours missed for injury decreased by more than half since 2007.

3

euro given with HeraSolidale 744 employees have enrolled in HeraSolidale, a program supporting 9 local non-profit organizations.

Work-life balance 108 weeks of Hera summer camp used by employees' children, 39 in Hera kindergarten, and 35 employees supported after post leave work re-entry.





CHAPTER 4

Initiatives for the territory and communities

The most innovative initiatives for the territory and communities



Buy a tree for your city

100,000 Hera customers have chosen the online billing, thereby contributing to the planting of 2,000 trees in the municipalities with the greatest number of participants.



Hera Lab

A tool for **communicating** with local communities. After starting up in 2013, they are no active in five territories of Emilia Romagna and retain the task of proposing interventions to **improve the** sustainability of Hera services.



Change the ending

458 tons of "non-waste" bulky goods collected in 2014 from 15 non-profit partners of the project and allocated for reuse.

4



CiboAmico

10,425 recovered meals

in 2014 within company canteens in favor of 7 non-profits within the territory and which assist 270 individuals.

FarmacoAmico

27 pharmacies involved and 966 kg of not yet expired medicines collected in 2014 for a value of 185 thousand euro. The drugs are reused by non-profit associations.



The"Rifiutologo" (Rejectologist)

The free app which allows for optimal separate waste collection. As of 2011, there were 54 thousand downloads, more than 5,700 recommendations on new items to enter and almost 5 thousand reports for environmental services.





CHAPTER 5

Transparency and accountability

Not just SR, the other reports: transparency and accountability



Tracking waste

Report on the destination of separately collected waste

Objective: clarify what happens to the separately collected waste and how much is recovered

Main contents: percentage of separated waste that is recovered and allocation facilities Published as of: 2010 Verified by: DNV-GL



In good waters

Report on the quality of tap water **Objective**: strengthen the confidence of citizens in using water in a more conscious and sustainable manner **Main contents**: results of analyses within the distribution network completed by Hera and by local healthcare companies **Published as of :** 2009



Value to the energy

Report on energy management and efficiency **Objective** : report on the commitment of the Group to improve its energy performance **Main contents**: energy efficiency indicators and energy savings initiatives that were activated and planned **Published as of** : 2015

6





CHAPTER 6 Conclusions

2014: one year in a history of value



... without forgetting the citizen and the environment...

